

# 275 Single Panel Slider

The popular 275 model is both functional and economical. It features a fixed panel and an operable panel for high visibility. Operating system is located in the header to keep the service area clear with a track free sill. Customizable to different heights/widths.

This versatile window is ideal for many applications including: food service, healthcare, parks and rec, ticket booths, distribution centers, and more

## Choose your mode of operation

#### MANUAL OPEN / SELF CLOSE

Manual open, with patented hands-free gravity close. Economical and easy to maintain.

#### MANUAL OPEN / ELECTRONIC RELEASE (MOER)

Electromagnetic "hold open" feature paired with a presence sensor offers the control of manual open with a gravity-fed close that won't release while interacting with customers. Hands free interaction that is easy to maintain.

# **ELECTRIC**

Fully automatic electric, for hands free open & close. Operator steps into overhead beam to activate.

STANDARD SIZES

- 47.5"w x 47.5"h (19"w x 39"h service opening)
- 47.5"w x 43.5"h (19"w x 35"h service opening)\*

Pictured: Right to Left from outside view

- 47.5"w x 35.75"h (19"W x 27"h service opening) (15" west coast restricted service opening also available)\*\*
- 35.75"w x 35.75"h (13.5"w x 27"h service opening)\*\* (Manual open/ Self Closing and M.O.E.R only)
- 35.75"w x 47.5"h (13.5"w x 39"h service opening)
- \* Most popular
- \*\* Meets CA restricted service opening requirement under 432 square inches

# STANDARD FEATURES:

- Anodized aluminum extrusions and stainless steel combine to give you an attractive window that will not rust, pit or weather
- Fully assembled, pre-glazed and ready to install
- 1/4" Clear Tempered Glass
- Dark Bronze or Clear Anodized Aluminum
- Self latches every time it closes. Also includes a thumb turn lock, and night locking bar
- Track free bottom sill provides for a contaminant free surface. Angled toward outside for drainage toward exterior
- One year parts & labor limited warranty
- On-staff tech support / stocked parts / nationwide network of service providers.

# **OPTIONAL FEATURES**

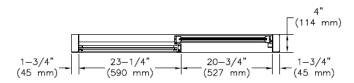
- Powder Coat Paint—Tiger Drylac
- Custom Size
- Tinted Glazing
- $\Diamond$ Low E Glass
- $\Diamond$ 5/16 Safety Glass
- $\Diamond$ Stainless Steel Shelf to extend sill inside or out (13 ga.)
- $\Diamond$ Telescoping After Hours Security Bar Set for additional security
- $\Diamond$ Solid Glass Transom
- $\Diamond$ Split Transom for AA100 Fly Fan
- $\Diamond$ AA300 Heated Air Curtain
- $\Diamond$ Restriction Panel Sneeze Guard or Screen
- Hipscan sensor ILO overhead beam for fully electric operation

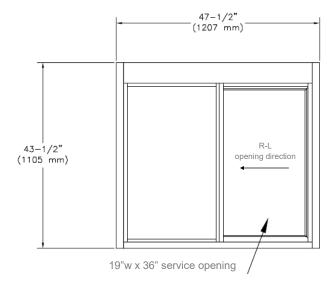
1815 Arthur Drive West Chicago, IL 60185 800.621.5045 630-876-7766 (fax) 630.876.7767

> www.ready-access.com email: ready@ready-access.com



# 275 Single Panel Slider





: 34" - 36"



Installation / Owners manual can be retrieved online: www.ready-access.com

- Installation illustrations are for reference only.
  Construction conditions and local codes prevail.
- Must be installed level, square and plumb.

4" Deep

(102 mm)

#### SLIDE DIRECTION

Specify Slide Direction from Exterior View

Left to Right from exterior (= R to L from interior)

Right to Left from exterior (= L to R from interior)

# **ROUGH OPENING**

#### 47 5"w x 47 5"h

- ♦ Glazing Rough Opening 47.75"w x 47.75"h

#### 47.5"w x 43.5"h

- ♦ Masonry Rough Opening –48"w x 44"h
- ♦ Glazing Rough Opening 47.75"w x 43-.75"h

### 47.5"w x 35.75"h

- ♦ Masonry Rough Opening –48"w x 36.25"h
- ♦ Glazing Rough Opening 47.75"w x 36"h

## 35.75"w x 35.75"h

- ♦ Masonry Rough Opening –36.25"w x 36.25"h
- ♦ Glazing Rough Opening 36"w x 36"h

#### 35.75"w x 47.5"h

- Masonry Rough Opening 36.25"w x 48"h
- ♦ Glazing Rough Opening 36"w x 47.75"h

# **ELECTRIC REQUIREMENTS**

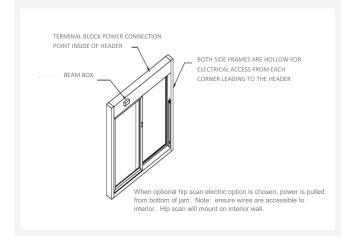
Manual Open / Self Close Window: No Power Required

# Manual Open / Electronic Release & Fully Automatic Electric:

120v single phase / 60Hz / 15 AMP dedicated circuit

Run power to header on fixed panel side

Window must be on a dedicated circuit





Minimum distance

from top of sill to floor

(per local

code)

1815 Arthur Drive West Chicago, IL 60185 800.621.5045 630-876-7766 (fax) 630.876.7767

www.ready-access.com email: ready@ready-access.com